





'What we say, we deliver!' This is the motto of Nirala World. Since 1996, we have been living up to our words, setting up a new benchmark in the domain of real estate and becoming one of the most trusted developer in Noida and Greater Noida West.

After all, trust is everything.

We value your time, money and a dream to have your own home.

Nirala World's team of experienced professionals always aims to deliver a good quality construction, exactly as promised, within the committed timeline.

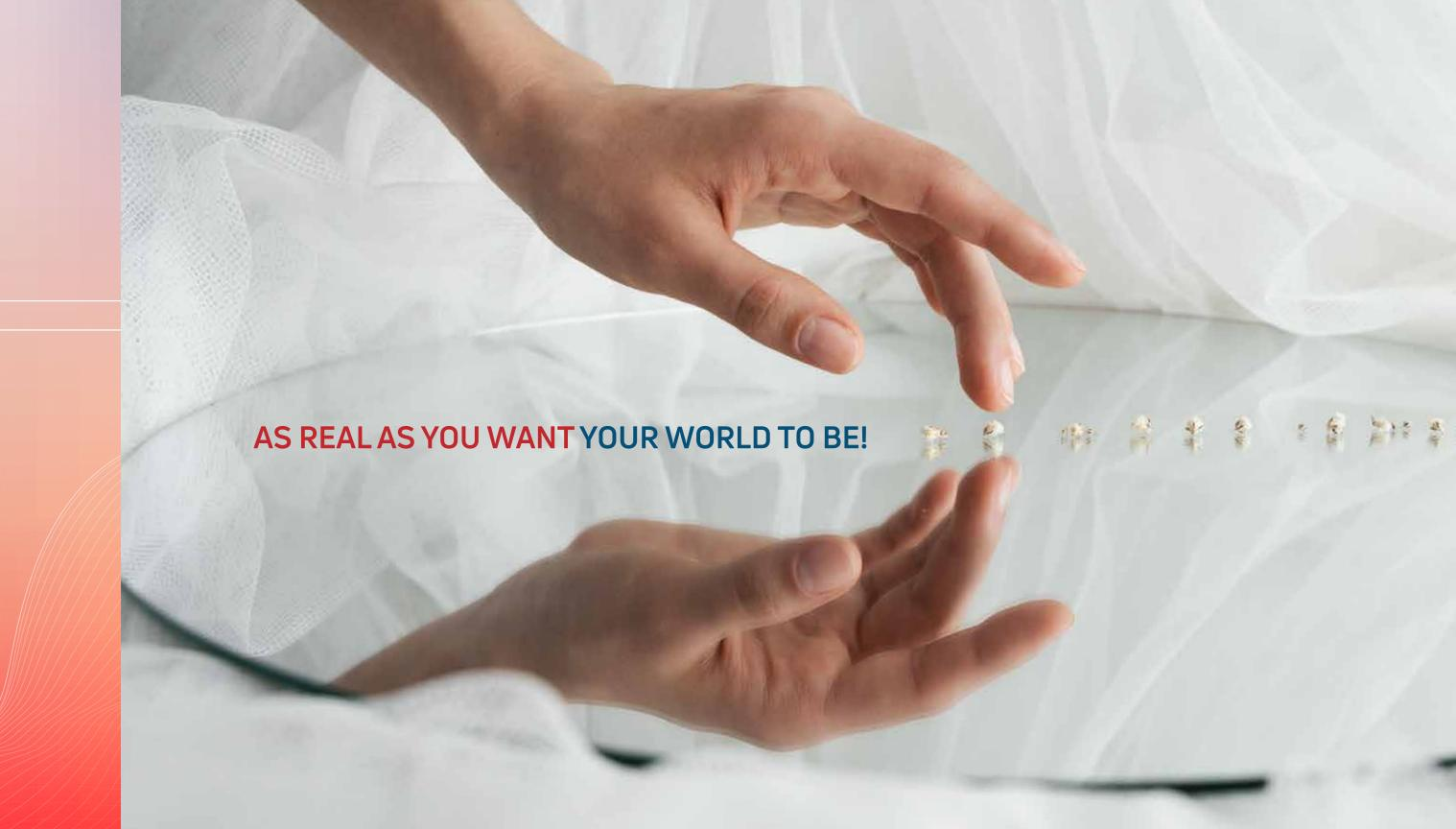
Our renowned projects include:

- Nirala Eden Park Ahinsa Khand-2, Indirapuram (2,3,4 BHK Apartments)
 Nirala Estate Phase 1, Techzone-IV, Greater Noida West, UP (2,3 & 4 BHK Apartments)
 - Currently, we are crafting:
 - Nirala Estate Phase 2, Phase 3, Phase 4 and Phase 5 in Techzone-IV, Greater Noida West, UP (2 & 3 BHK Apartments)















TRIO, as the name portrays, have three towers, T1, T2 and T3, with 27 floors that have 3 BHK and 3 BHKs with study. Located in Sector 2, Greater Noida West, UP; the project offers absolute peace, joy, comfort and good connectivity.

TRIO, the semi-podium-based project, has a club to help you build relationships over games and coffee.







REJECICE

FOR

BILLIARDS/POOL

JACUZZI

THE BODY & SOUL

At TRIO, we want you to have small to big joys of life... whether it is diving into a cool swimming pool in hot summer or celebrating joys in a party lawn, relaxing in a jacuzzi or simply winning a carom or table tennis game, having a rejuvenating spa to get ready for a grand party at the banquet hall or reading your favorite novel in the library.



FLOORING

- Vitrified tiles 600x600 / 800x1200 mm in Drawing Room, Kitchen, Study Room, and all Bedrooms.
- · Ceramic tiles in Bathrooms and Balconies.

WALL & CEILING FINISH

 Finished walls & ceiling with putty and Plastic Paint in pleasing shades.

KITCHEN

 Granite working top & stainless steel sink single bowl with drain board. 2'-0' dado above the working top by ceramic tiles.

TOILETS

- · Ceramic tiles on walls upto door level.
- · White sanitary ware of reputed brand or imported.
- · CP fitting of reputed brand or imported.

DOORS & WINDOWS

- External doors & windows Composite Metal /UPVC/ aluminium powder coated.
- Internal door-frames Composite Metal frames /Marandi or equivalent wood frames.
- · Internal door Skin moulded door.

ELECTRICAL's

 Copper wire in PVC conduits with MCB supported circuits.

POWER BACKUP

- 100% DG power back-up for all common areas.
- Upto 100% DG power back-up available to individual flat buyer on paid basis as agreed at the time of booking.

SECURITY SYSTEM & LIFT

 Secured gated community & high speed passenger elevators.

LIFT, LOBBY & STAIRCASES

 Lift lobby floor and staircase combination of one or more of marble / granite / vitrified tiles.



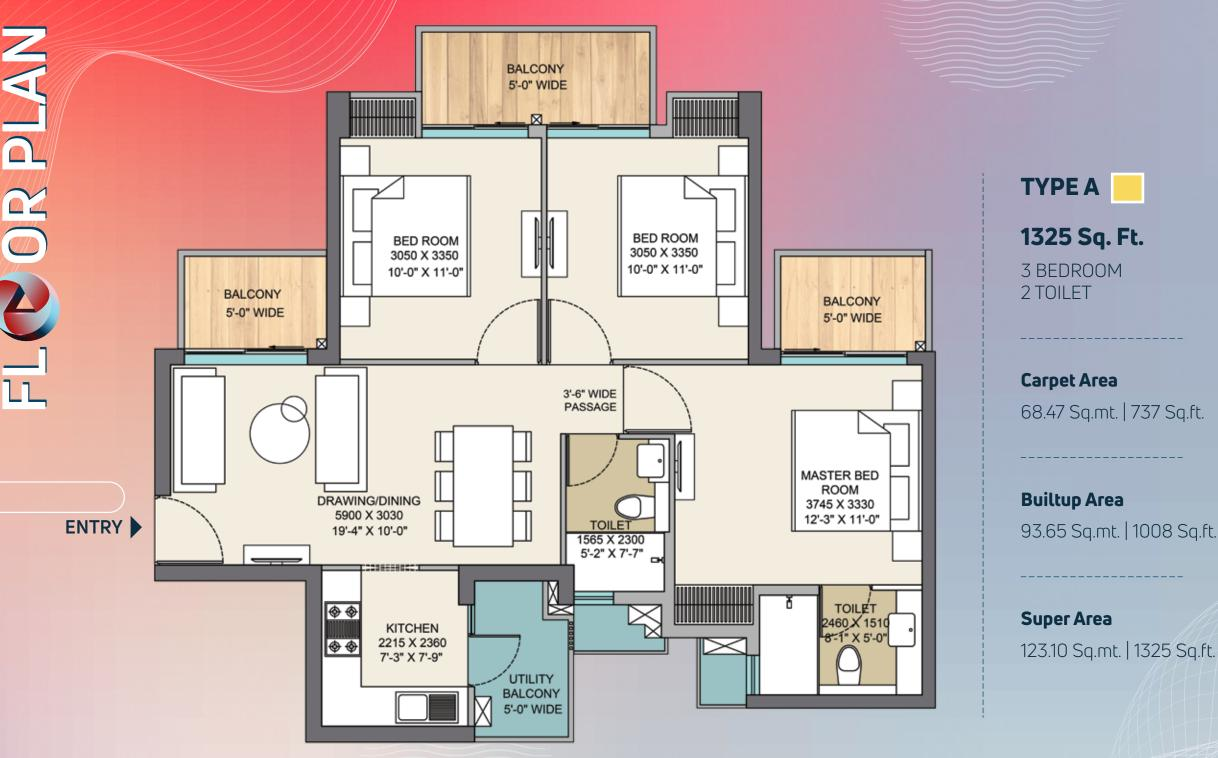


All specifications, designs, layout, images, conditions are only indicative and some of these can be changed at the discretion of the builder/architect/authority.

These are purely conceptual and constitute no legal offerings. 1sqm = 10.764 sq. ft.

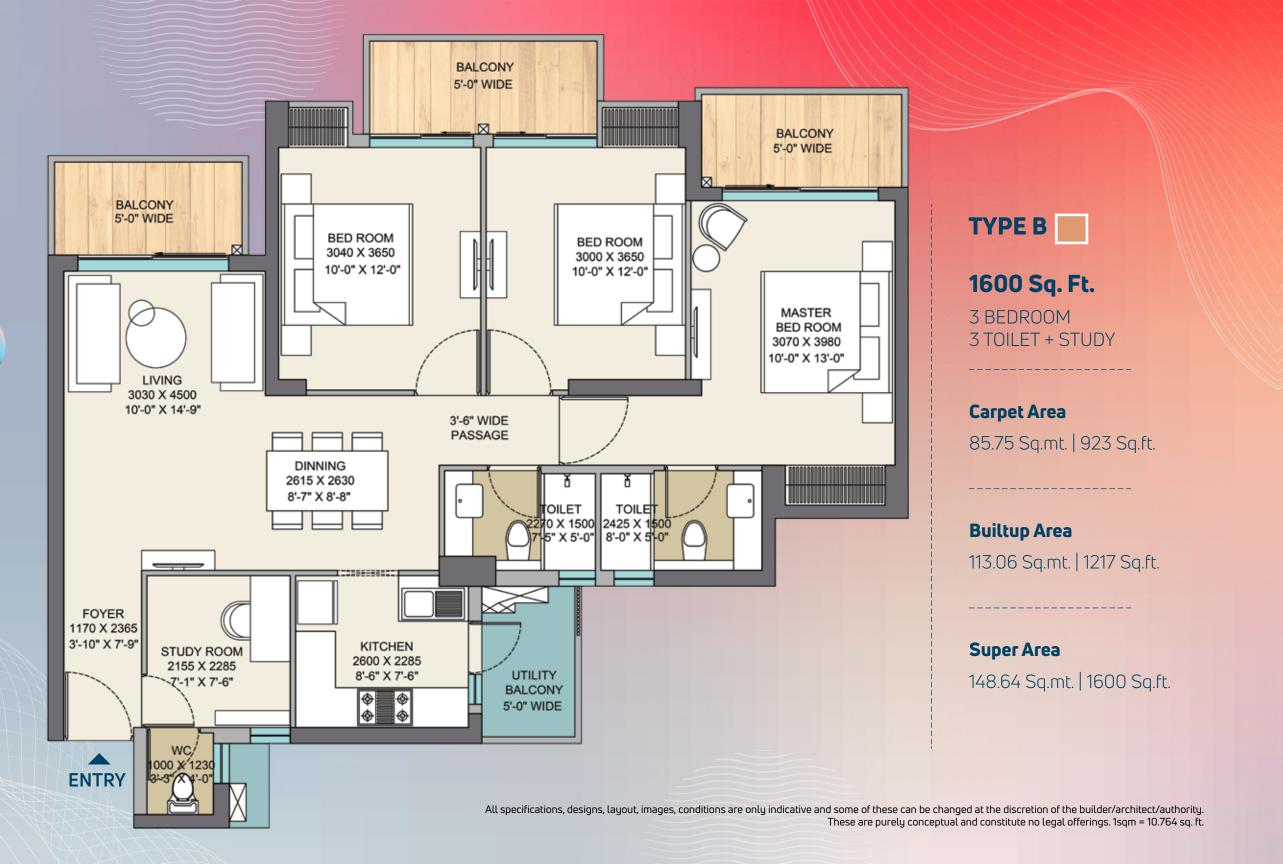


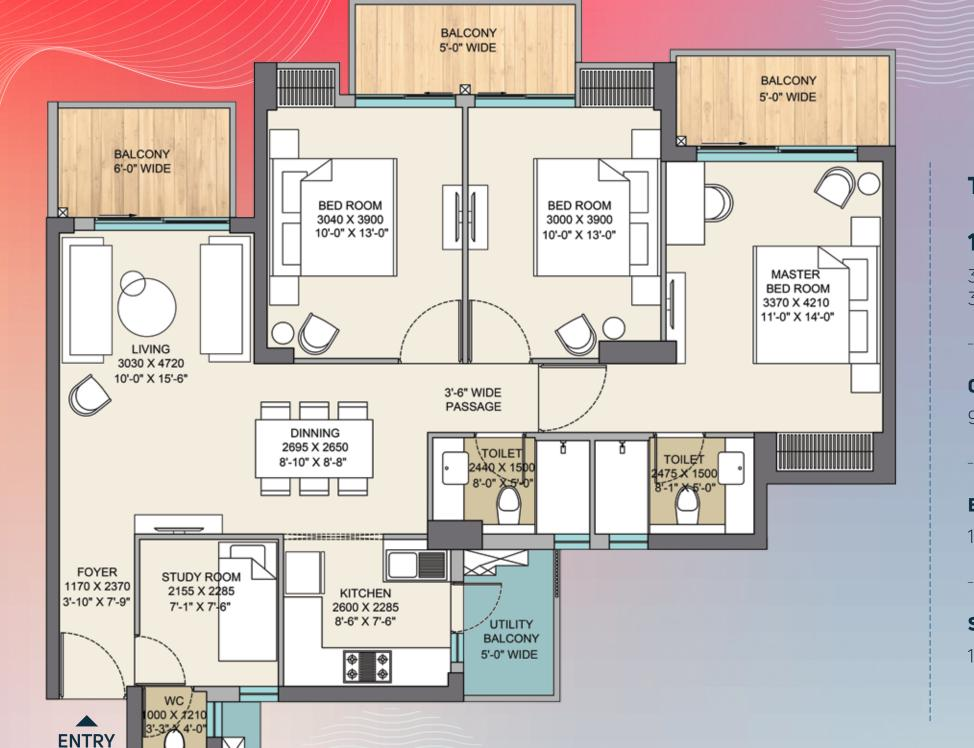
LEGEND: LANDSCAPE ELEMENTS - GROUND LEVEL (RESIDENTIAL) VEHICULAR ENTRY GATE 18 WATER FEATURE WITH NOZZLES 2 PEDESTRIAN GATE 19 GRAND STEPS TO PODIUM LEVEL 3 HOUSING SIGNAGE. 20 CENTRAL LAWN 4 ENTRANCE PLAZA 21 BAMBOO COURT 22 OPEN AIR THEATRE WITH TENSILE CANOPIES 6 ENTRANCE WATER FEATURE 6 COMMUNITY CENTER ENTRANCE PLAZA 23 GARDEN PAVILION 24 FRAGRANCE GARDEN 7 DECORATIVE SCREEN WITH GATE 25 SKATING RINK B POOL DECK WITH ACCENT PAVING 26 OUTDOOR GYM POOL CABANAS OVER RAISED DECK 27 REFLEXOLOGY GARDEN 10 MAIN POOL WITH INFINITY EDGE 28 PATHWAY IN STEPPING STONES 11 SPECIMEN TREE IN TRIANGULAR PLANTER 29 PALM COURT WITH SITTING 12 KIDS POOL SCULPTURE GARDEN 13 FLOATING STEPS TO POOL DECK 31 BADMINTON COURT WATER FEATURE AT INFINITY EDGE 32 VEHICULAR EXIT GATE 15 PARTY LAWN 33 BOUNDARY PLANTATION 16 FEATURE WALL 17 1.8M WIDE PATHWAY LEGEND: LANDSCAPE ELEMENTS - PODIUM LEVEL 34) 2:0M WIDE PATHWAY (41) YOGAMEDITATION PAVILION 35 LAWN 42 YOGA/MEDITATION LAWN 36 PALM GARDEN MOON GARDEN WITH SITTING 44 SITTING UNDER METAL TRIANGULAR CANOPIES 37 FLORAL GARDEN 38 KIDS' PLAY AREA (45) APARTMENT PRIVATE GARDEN 39 TOWER ENTRANCE COURT 46 BOUNDARY PLANTATION 40 WALKWAY THRU PORTALS (47) SITTING UNDER PERGOLA 48 MULTIPLAY AREA LANDSCAPE ELEMENTS - GROUND LEVEL (COMMERCIAL) A GRAND FLOATING STEPS FLANKED D COMMERCIAL PLAZA B CAR PARKING ■ OUTDOOR SITTING MS SCREEN WITH GATE C FEATURE WALLS LEGEND: SOFT LANDSCAPE: LEGEND: HARD LANDSCAPE: DESCRIPTION LEGEND DESCRIPTION PLANTING BEDS ENTRY/ EXIT POINTS Apartments at a glance - Typical Floor



These are purely conceptual and constitute no legal offerings. 1sqm = 10.764 sq. ft.

All specifications, designs, layout, images, conditions are only indicative and some of these can be changed at the discretion of the builder/architect/authority.





TYPE C

1675 Sq. Ft.

3 BEDROOM 3 TOILET + STUDY

.____

Carpet Area

90.58 Sq.mt. | 975 Sq.ft.

Builtup Area

119.75 Sq.mt. | 1289 Sq.ft.

Super Area

155.61 Sq.mt. | 1675 Sq.ft.

All specifications, designs, layout, images, conditions are only indicative and some of these can be changed at the discretion of the builder/architect/authority.

These are purely conceptual and constitute no legal offerings. 1sqm = 10.764 sq. ft.





Corp. Office H-61, 1st Floor, Sector-63, Noida (U.P.) 201301

Site Office GH-03A, Sector-2, Gr. Noida West, U.P. Tel.: 0120-4823000 Email: sales.trio@niralaworld.com

Web: www.niralaworld.com

UPRERA No.: UPRERAPRJ707952

WWW.UP-RERA.IN

For Sales enquiries 9212131476